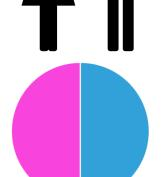
IF THE WORLD WERE REDUCED TO 100 PEOPLE:

GENDER



50 WOULD BE FEMALE 50 WOULD BE MALE

AGE



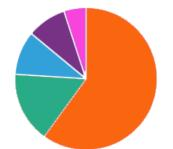












60 WOULD BE FROM ASIA 16 FROM AFRICA 10 FROM EUROPE 9 FROM LATIN AMERICA & CARIIBBEAN **5 FROM NORTH AMERICA**

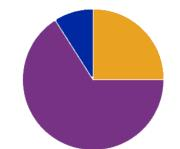


FAITH

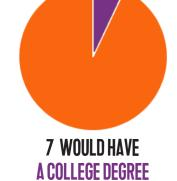
31 CHRISTIANS **23 MUSLIMS 16 NON-RELIGIOUS**

15 HINDUS 7 BUDDHISTS 8 FOLLOW **ANOTHER** RELIGION

CEUPHONE



25 WOULD BE CHILDREN THERE WOULD BE 75 ADULTS 9 OF WHOM WOULD BE 65+



93 WOULD NOT

86 WOULD BE ABLE TO READ & WRITE 14 WOULD NOT



3 ARABIC 5 ENGLISH 2 RUSSIAN

SANITATION

68 OTHER

POVERTY







DRINKING WATER

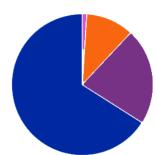




75 WOULD HAVE CELLPHONES 25 WOULD NOT


nutrition

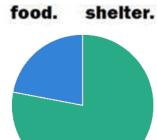




1 WOULD BE DYING OF STARVATION 11 WOULD BE MALNOURISHED **22 WOULD BE OVERWEIGHT 66 WOULD BE HEALTHY**

FOOD & SHELTER



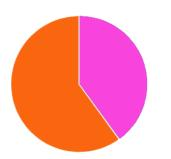


78 PEOPLE WOULD HAVE **SHELTER AND FOOD 22 WOULD NOT**

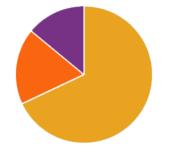
INTERNET







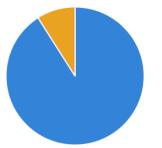
40 WOULD HAVE ACCESS TO THE INTERNET 60 WOULD NOT



68 WOULD HAVE IMPROVED SANITATION **18 UNIMPROVED TOILETS** 14 WOULD HAVE NO TOILETS



15 WOULD LIVE ON LESS THAN \$2 USD/DAY 56 \$2-10/DAY 9 \$20-50/DAY 13 \$10-20/DAY 6 \$50-90/DAY 1\$90+/DAY



91 WOULD HAVE ACCESS TO **SAFE DRINKING WATER** 9 PEOPLE WOULD HAVE NO CLEAN, SAFE **WATER TO DRINK**





source - 100 People: a World Portrait http://www.100people.org/statistics_100stats.php